

Job Information

Job #: 97109 Date: July 27, 2020

Priority: — Authorized OT: No Authorized by:

Customer Information

Name: Skippy Motor#:

Name Plate Information

Manufacturer: Demag Enclosure: Open Drop Proof Horsepower/kW: 7.2

(ODP)

Serial#: 3711418 Model#: 2020-7-97109 Service Factor:

Frame: 112b4 Rated RPM: 1725 Rated Voltage: 460

Phase: 3 Rated Amps: 12.6 Cycles: 60

Special design: No

AC Electrical Inspection

Megs after rewind: Good Surge after rewind: Good Hi-pot after rewind: Good

Core loss: Good Thermistors: None Thermostat: None

RTD: None ohms at degrees C

Motor Heater(s) Present: Yes Qty: Voltage: Wattage:



AC Electrical Inspection (Continued)

Core Test Data

Flux Watts Watts loss per lb Condition of iron

Before burnout

After burnout 84.403 0.252 1.319 316

Conclusion

Service Tech name: J.S

Service Tech signature:

Andr

July 27, 2020

Polyphase Date:



Polyphase	AC	Win	ding	g
------------------	----	-----	------	---

Hp/kw: 7.2 RPM: 1725 Poles: 4 Manufacturer: Demag

Slots: 36 Type: KEA Volts: 460

Coils: 18 Model: 2020-7-97109 Amps: 12.6

6 Of 3 Serial#: 3711418 Phase: 3

Grouping

Lead marking: 1-9 Hertz: 60

Turns/Coil: 26 Lead length: 1 C Rise: Frame: 112b4

Wire Size 1 2 Lead size: 16 Duty: C AMB:

Wire Mult. 22 23 Num.Leads: 9 Eff.: Ins.Cls.:

Pitch 1 to: 81012 DP TEFC XPRF TENV S.F.:

C

1&2Y

Jumper:

Core length: 4.375

Core ID: 4.0

Back iron: 0.625

Slot depth: 0.5

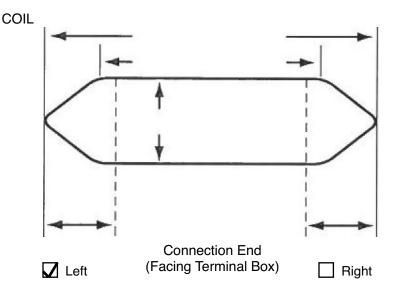
Slot/tooth w: 0.300

Wire weight: 3

Vents: Size

Rotor bars:

Connection:







Single F	has	e		{		t Phas acitor:		□ □ St	art	[☐ Sta	art & R	un		Perm.	Split		
Hp/kw:	7.2			RPM:		725			Manu	ıfacture	er:	Dema	ıg					
		Run		Start			Type:	:						٧	olts:	460		
No. Slots						ľ	Model:		:020-7-	97109					mps:	12.6	5	
No. Poles	8						Style: Form:								ertz: ame:			
Coils/pole	9														-			
Dwg No				C Rise: Hrs.:						Cap. Mfd.:								
Wire Size	e					S	erial#:	: 3	71141	8								
Wires in par							Du	ty: -	_						3B		SB	
No. Circuits	3			Open: —														
Coil Ext				Sta.length:					Sta	Sta.b.i.:								
Stator Bore	9																	
			ı															
Running	g 🗆																	
Slot No	. 1	2	3	4	5	6	7	8	9	10	11	12	13	14	15	16	17	18
Starting	g 🔲																	
Customer	: 8	Skippy																

(Please return a copy to EASA Headquarters, 1331 Baur Blvd., St. Louis, MO 63132)



AC Stator Form Coil Data

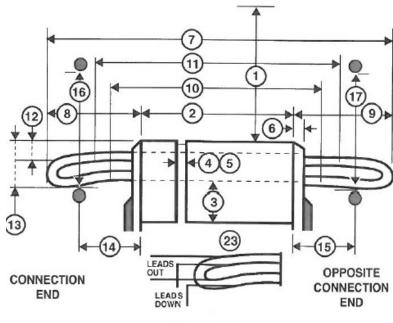
- 1. Core bore diameter
- 2. Total core length
- 3. Back iron
- 4. No. of vents
- 5. Width of vents
- 6. Finger plate width
- 7. Overall coil length
- 8. Connnection end extension
- 9. Opposite Conn. End Ext.
- 10. Straight length bottom side
- 11. Straight length top side
- 12. Small knuckle drop. CE

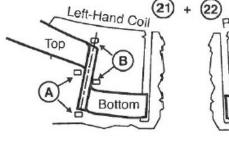
OCE

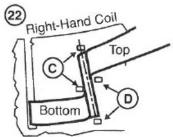
13. Large knuckle drop. CE

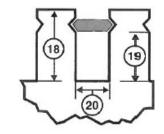
OCE

- 14. Conn. Support Ring from core
- 15. Opp. Conn. Supp. Ring from core
- 16. Connection support ring ID
- 17. Opp. Conn. Supp. Ring ID
- 18. Total slot depth
- 19. Slot depth under wedge
- 20. Slot width











CENTRAL ARKANSAS



AC Stator Form Coil Data (Continued)

21. Lead location A B C D

23. Coil leads Long# LG

Short# LG

Out Down

24. Jumper —

25. Connection —

26. No. of circuits

27. No. of slots

28. Coil throw

29. Turns per coil

30. Total wires in parallel

31. Bare wire sizes () x

() x

32. Strand insulation

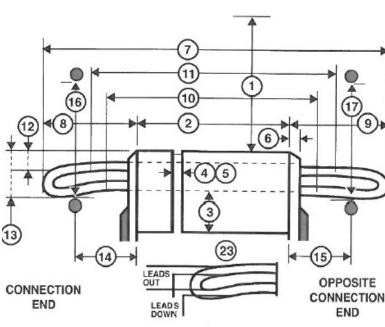
☐ Film ☐ Glass ☐ Mica ☐ Bare ☐ Other

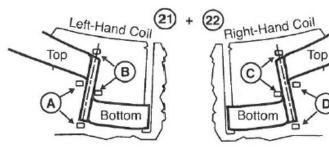
33. Coil weight Lbs.

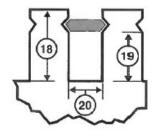
34. Groups of Coils

Groups of Coils

35. Iron skewed Right Left in











AC Stator Form Coil Data (Continued)

Special Features	Yes	No					
Data change							
Coil support ring steel							
Terrace wound							
Corona Protection							
RTDs							
Ohms Qty							
Hermetic							
Slot paper used							
Insulation class B B H							
☐ VPI ☐ Dip & Bake ☐ Sealed							
Leads taped Leads sleeved							
Comments							

