

Job Information

Job #: 96636 Date: March 31, 2020

Priority: — Authorized OT: No Authorized by:

Customer Information

Name: Entergy Motor#:

Name Plate Information

Manufacturer: Limetorque Enclosure: Open Drop Proof Horsepower/kW: .70

(ODP)

Serial#: 37106243-YF38 Model#: Service Factor:

Frame: L56 Rated RPM: 1700 Rated Voltage: 460

Phase: 3 Rated Amps: 2.3 Cycles: 60

Special design: No

AC Electrical Inspection

Megs after rewind: Good Surge after rewind: Good Hi-pot after rewind: Good

Core loss: Good Thermistors: None Thermostat: None

RTD: None ohms at degrees C

Motor Heater(s) Present: Yes Qty: Voltage: Wattage:



AC Electrical Inspection (Continued)

Core Test Data

	Flux Watts		Watts loss per lb	Condition of iron		
Before burnout	86.873	0.731	3.056	103		
After burnout				107		

Conclusion

Service Tech name: RHR

Service Tech signature:

March 31, 2020

60

Polyphase Date:



Polyphase .	AC Winding
-------------	------------

Hp/kw: .70 RPM: 1700 Poles: 4 Manufacturer: Limetorque

Slots: 36 Type: P Volts: 460

Coils: 36 Model: Amps: 2.3

12 Of 3 Serial#: 37106243-YF38 Phase: 3

Grouping

Lead marking: Hertz:

Turns/Coil: 68 Lead length: 2 C Rise: Frame: L56

Wire Size 23 Lead size: 16 Duty: 15Min. C AMB:

Wire Mult. 1 Num.Leads: 3 Eff.: Ins.Cls.:

Pitch 1 to: 81012 DP TEFC XPRF TENV S.F.:

C

1Y

2.125

Of

Core ID: 3.5

Back iron: 0.625

Slot depth: 0.5

Slot/tooth w: 0.183

Wire weight: 2.

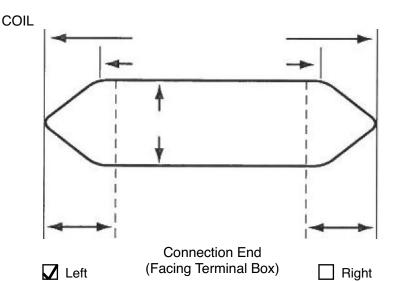
Vents: Size

Rotor bars:

Connection:

Core length:

Jumper:







Single Phase				Split Phase														
				ι	Сар	acitor:	[St	art		Sta	art & R	lun	☐ F	Perm.	Split		
Hp/kw:	.70			RPM:	1	700			Manu	facture	er:	Limet	orque					
		Run		Start			Type:	•						V	olts:	460		
						ı	Model:	:						Ar	nps:	2.3		
No. Slots	6						Style:	:						Н	ertz:			
No. Poles	6						Form:	•						Fra	ıme:			
Coils/pole)																	
Dwg No				C Rise:							Hrs.:	rs.: Cap. Mfd.:						
Wire Size)			Serial#: 37106243-YF38														
Wires in par	•			Duty: — BB SB														
No. Circuits	3			Open: —														
Coil Ext	•			Sta.length:						Sta.b.i.:								
Stator Bore)																	
			ı															
Running	ı 🗆																	
Slot No	. 1	2	3	4	5	6	7	8	9	10	11	12	13	14	15	16	17	18
Starting	ı 🗆																	
Customer	: E	Entergy	,	_						_								

(Please return a copy to EASA Headquarters, 1331 Baur Blvd., St. Louis, MO 63132)



AC Stator Form Coil Data

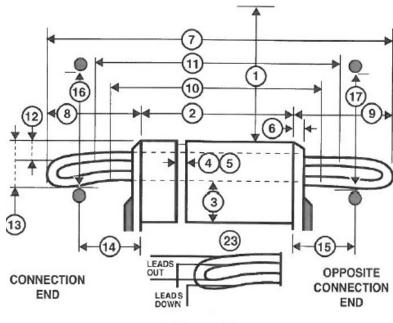
- 1. Core bore diameter
- 2. Total core length
- 3. Back iron
- 4. No. of vents
- 5. Width of vents
- 6. Finger plate width
- 7. Overall coil length
- 8. Connnection end extension
- 9. Opposite Conn. End Ext.
- 10. Straight length bottom side
- 11. Straight length top side
- 12. Small knuckle drop. CE

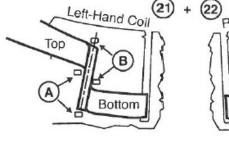
OCE

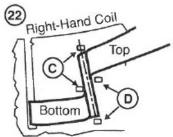
13. Large knuckle drop. CE

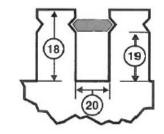
OCE

- 14. Conn. Support Ring from core
- 15. Opp. Conn. Supp. Ring from core
- 16. Connection support ring ID
- 17. Opp. Conn. Supp. Ring ID
- 18. Total slot depth
- 19. Slot depth under wedge
- 20. Slot width











CENTRAL ARKANSAS



AC Stator Form Coil Data (Continued)

21. Lead location A B C D

23. Coil leads Long# LG

Short# LG

Out Down

24. Jumper —

25. Connection —

26. No. of circuits

27. No. of slots

28. Coil throw

29. Turns per coil

30. Total wires in parallel

31. Bare wire sizes () x

() x

32. Strand insulation

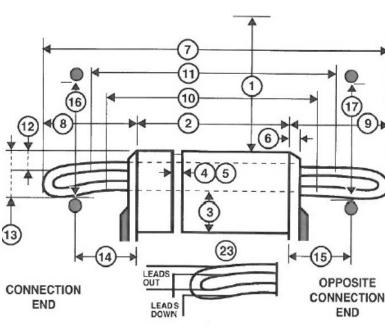
☐ Film ☐ Glass ☐ Mica ☐ Bare ☐ Other

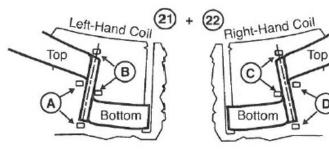
33. Coil weight Lbs.

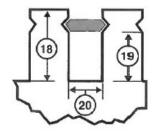
34. Groups of Coils

Groups of Coils

35. Iron skewed Right Left in











AC Stator Form Coil Data (Continued)

Special Features	Yes	No					
Data change							
Coil support ring steel							
Terrace wound							
Corona Protection							
RTDs							
Ohms Qty							
Hermetic							
Slot paper used							
Insulation class B B H							
☐ VPI ☐ Dip & Bake ☐ Sealed							
Leads taped Leads sleeved							
Comments							

