

Job Information

Job #: 95597 Date: June 19, 2019

Priority: — Authorized OT: No Authorized by:

Customer Information

Name: AFT Motor#:

Name Plate Information

Manufacturer: HOMA Enclosure: Open Drop Proof Horsepower/kW: 64KW

(ODP)

Serial#: 75435 Model#: AM30370G/C/6/3 Service Factor:

Frame: Rated RPM: 1200 Rated Voltage: 460

Phase: 3 Rated Amps: 82 Cycles: 60

Special design: No

AC Electrical Inspection

Megs after rewind: Good Surge after rewind: Good Hi-pot after rewind: Good

Core loss: Good Thermistors: None Thermostat: None

RTD: None ohms at degrees C

Motor Heater(s) Present: Yes Qty: Voltage: Wattage:



AC Electrical Inspection (Continued)

Core Test Data

Flux Watts Watts loss per lb Condition of iron

Before burnout 85.111 0.565 2.332 218

After burnout

Conclusion

Service Tech name: RHR

Service Tech signature:

7030 Ryburn Drive Millington, TN 38053 Phone 901-873-5300

Fax 901-873-5301

Polyphase Date:



Polyphase AC Winding

Hp/kw: 64KW RPM: 1200 Poles: 6 Manufacturer: HOMA

Slots: 54 Type: Volts: 460

Coils: 54 Model: AM30370G/C/6/3 Amps: 82

18 Of 3 Serial#: 75435 Phase: 3

Grouping

Lead marking: Hertz:

Turns/Coil: 8 Lead length: 16 C Rise: Frame:

Wire Size 18 19 Lead size: 6 Duty: C AMB:

Wire Mult. 1 4 Num.Leads: 3 Eff.: Ins.Cls.:

Pitch 1 to: 10 DP TEFC XPRF TENV S.F.:

Connection: 3Y

•

Jumper:

Core length: 11.625

Core ID: 7.75

Back iron: 0.875

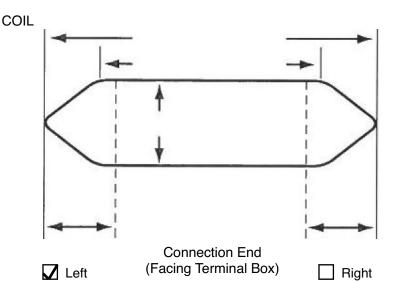
Slot depth: 0.875

Slot/tooth w: 0.224

Wire weight: 30

Vents: Size

Rotor bars:





Fax 901-873-5301



Single Phase				Split Phase Capacitor: Start Start Perm. Split														
Hp/kw:	64KW			RPM:	1.	200			Manu	facture	er:	НОМ	4					
	F	Run		Start			Type:							V	olts:	460		
No. Slots						1	Model: Style:		M3037	70G/C/	6/3				nps: ertz:	82		
No. Poles	6						Form:								ıme:			
Coils/pole)																	
Dwg No							C Ris	se:			Hrs.:			Ca	ap. Mf	d.:		
Wire Size	e					S	erial#:	: 7	5435									
Wires in par							Du	ty: -	_					E	3B		B	
No. Circuits				Open: —														
Coil Ext.				Sta.length:							Sta.b.i.:							
Stator Bore)																	
			ı															
Running																		
Slot No	. 1	2	3	4	5	6	7	8	9	10	11	12	13	14	15	16	17	18
Starting																		
Customer	: AF	=T																

(Please return a copy to EASA Headquarters, 1331 Baur Blvd., St. Louis, MO 63132)



AC Stator Form Coil Data

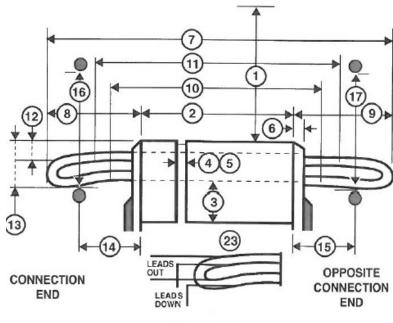
- 1. Core bore diameter
- 2. Total core length
- 3. Back iron
- 4. No. of vents
- 5. Width of vents
- 6. Finger plate width
- 7. Overall coil length
- 8. Connnection end extension
- 9. Opposite Conn. End Ext.
- 10. Straight length bottom side
- 11. Straight length top side
- 12. Small knuckle drop. CE

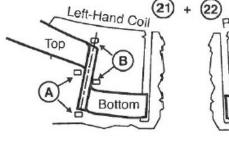
OCE

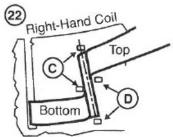
13. Large knuckle drop. CE

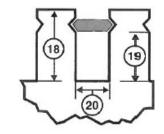
OCE

- 14. Conn. Support Ring from core
- 15. Opp. Conn. Supp. Ring from core
- 16. Connection support ring ID
- 17. Opp. Conn. Supp. Ring ID
- 18. Total slot depth
- 19. Slot depth under wedge
- 20. Slot width











CENTRAL ARKANSAS



AC Stator Form Coil Data (Continued)

21. Lead location A B C D

23. Coil leads Long# LG

Short# LG

Out Down

24. Jumper —

25. Connection —

26. No. of circuits

27. No. of slots

28. Coil throw

29. Turns per coil

30. Total wires in parallel

31. Bare wire sizes () x

() x

32. Strand insulation

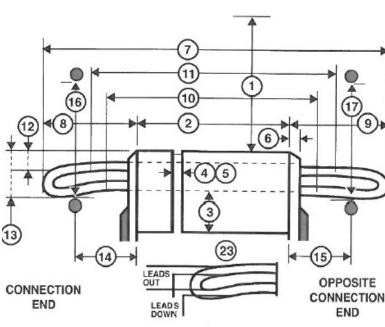
☐ Film ☐ Glass ☐ Mica ☐ Bare ☐ Other

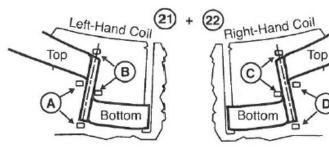
33. Coil weight Lbs.

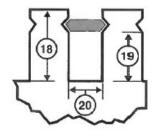
34. Groups of Coils

Groups of Coils

35. Iron skewed Right Left in











AC Stator Form Coil Data (Continued)

Special Features	Yes	No					
Data change							
Coil support ring steel							
Terrace wound							
Corona Protection							
RTDs							
Ohms Qty							
Hermetic							
Slot paper used							
Insulation class B F H							
☐ VPI ☐ Dip & Bake ☐ Sealed							
Leads taped [Leads s	leeved					
Comments							

