

#### **Job Information**

Job #: 95165 Date: January 28,

2019

Priority: — Authorized OT: No Authorized by:

**Customer Information** 

Name: Prospect Steel Motor#:

**Name Plate Information** 

Manufacturer: Reuland Enclosure: Open Drop Proof Horsepower/kW: 4

(ODP)

Serial#: 823471B1 Model#: 13273 Service Factor:

Frame: WEO-215-H400 Rated RPM: 1800/53 Rated Voltage: 460

Phase: 3 Rated Amps: 5.3 Cycles: 60

Special design: No

**AC Electrical Inspection** 

Megs after rewind: Good Surge after rewind: Good Hi-pot after rewind: Good

Core loss: Good Thermistors: None Thermostat: None

RTD: None ohms at degrees C

Motor Heater(s) Present: Yes Qty: Voltage: Wattage:



### **AC Electrical Inspection (Continued)**

**Core Test Data** 

Flux

Watts

Watts loss per lb

Condition of iron

Before burnout

After burnout

#### Conclusion

Service Tech name: RHR

Service Tech signature:

What It Whim

C Rise:

Duty:



g
(

Turns/Coil:

Wire Size

21

Polyphase Date: January 28,

Hertz:

Frame:

C AMB:

2019

60

F

WEO-215-H400

Hp/kw: 4 RPM: 1800/53 Poles: 4 Manufacturer: Reuland

Slots: 24 Type: Volts: 460

Coils: 24 Model: 13273 Amps: 5.3

12 Of 2 Serial#: 823471B1 Phase: 3

Grouping

Of \_\_\_\_\_\_

Wire Mult. 3 Num.Leads: Eff.: Ins.Cls.:

Pitch 1 to: 6 DP TEFC XPRF TENV S.F.:

Lead marking:

Lead length:

Lead size:

Connection: 1Y

COIL

Jumper:

Core length: 4.0

Core ID: 5.0

Back iron: 1.125

11

Slot depth: 0.625

Slot/tooth w: 0.295

Wire weight: 2 Connection End

Vents: Size

Rotor bars:



Single Phase				{		t Phas			art	Г	<b>⊤</b> ९₁;	art & Ri	un		Perm. S	Snlit		
					Οαρ	acitor.		0.	art	L	_ 0	ar a ri	uii	Ш,	Ciiii.	Орш		
Hp/kw:	4			RPM:	1	800/53	3		Manu	facture	er:	Reula	nd					
		Run		Start	t		Type:							V	olts:	460		
No Class						1	Model:	1	3273					Ar	nps:	5.3		
No. Slots							Style:							H	ertz:			
No. Poles				Form:							Frame:							
Coils/pole	)																	
Dwg No.				C Rise: Hrs.:									Cap. Mfd.:					
Wire Size	)					S	erial#:	8	23471	B1								
Wires in par.				Duty: —									☐ E	3B	□ s	В		
No. Circuits	5		Open: —															
Coil Ext				Sta.length:							Sta.b.i.:							
Stator Bore	)																	
			ı															
Running	ı 🗆																	
Slot No	. 1	2	3	4	5	6	7	8	9	10	11	12	13	14	15	16	17	18
Starting	g 🔲																	
Customer	: P	rospe	ct Stee	el														

(Please return a copy to EASA Headquarters, 1331 Baur Blvd., St. Louis, MO 63132)



#### **AC Stator Form Coil Data**

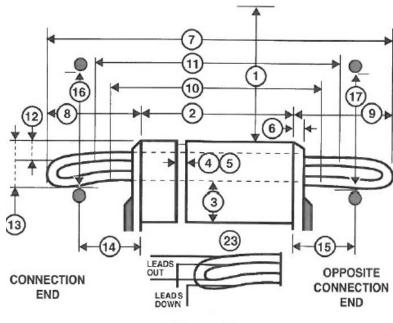
- 1. Core bore diameter
- 2. Total core length
- 3. Back iron
- 4. No. of vents
- 5. Width of vents
- 6. Finger plate width
- 7. Overall coil length
- 8. Connnection end extension
- 9. Opposite Conn. End Ext.
- 10. Straight length bottom side
- 11. Straight length top side
- 12. Small knuckle drop. CE

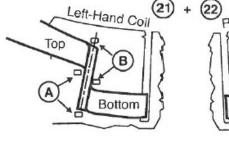
OCE

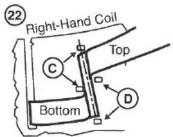
13. Large knuckle drop. CE

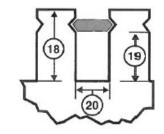
OCE

- 14. Conn. Support Ring from core
- 15. Opp. Conn. Supp. Ring from core
- 16. Connection support ring ID
- 17. Opp. Conn. Supp. Ring ID
- 18. Total slot depth
- 19. Slot depth under wedge
- 20. Slot width











CENTRAL ARKANSAS



# **AC Stator Form Coil Data (Continued)**

21. Lead location A B C D

23. Coil leads Long# LG

Short# LG

Out Down

24. Jumper —

25. Connection —

26. No. of circuits

27. No. of slots

28. Coil throw

29. Turns per coil

30. Total wires in parallel

31. Bare wire sizes ( ) x

( ) x

32. Strand insulation

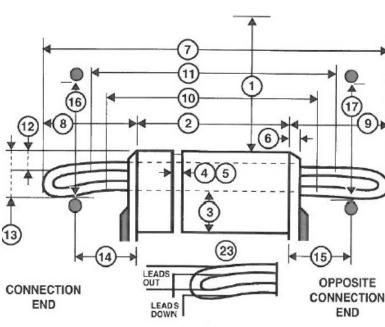
☐ Film ☐ Glass ☐ Mica ☐ Bare ☐ Other

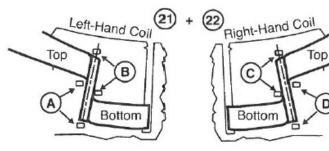
33. Coil weight Lbs.

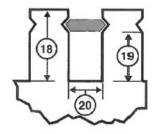
34. Groups of Coils

Groups of Coils

35. Iron skewed Right Left in











## **AC Stator Form Coil Data (Continued)**

Special Features	Yes	No
Data change		
Coil support ring steel		
Terrace wound		
Corona Protection		
RTDs		
Ohms Qty		
Hermetic		
Slot paper used		
Insulation class	□F	□н
☐ VPI ☐ Dip 8	& Bake	Sealed
Leads taped	Leads s	leeved
Comments		

