

Job Information

Job #: 94902 Date: December 13,

2018

Priority: — Authorized OT: No Authorized by:

Customer Information

Name: AFT Motor#:

Name Plate Information

Manufacturer: Meyers Pump Enclosure: Open Drop Proof Horsepower/kW: 25

(ODP)

Serial#: 693 1084 Model#: 2018 94902 Service Factor:

Frame: Rated RPM: 870 Rated Voltage: 460

Phase: 3 Rated Amps: 44 Cycles: 60

Special design: No

AC Electrical Inspection

Megs after rewind: Good Surge after rewind: Good Hi-pot after rewind: Good

Core loss: Good Thermistors: None Thermostat: None

RTD: None ohms at degrees C

Motor Heater(s) Present: Yes Qty: Voltage: Wattage:



AC Electrical Inspection (Continued)

Core Test Data

	Flux	Watts	Watts loss per lb	Condition of iron			
Before burnout	85.262	0.548	0.853	111			
After burnout	84.848	0.595	0.808	97			

Conclusion

Service Tech name: RHR

Service Tech signature:

MA HM



Polyphase .	AC Winding
-------------	------------

Polyphase Date: December 13,

2018

Hp/kw: 25 RPM: 870 Poles: 8 Manufacturer: Meyers Pump

Slots: 54 Volts: 460 Type:

Coils: 54 Model: 2018 94902 Amps: 44

18 Of 2 Serial#: 693 1084 Phase: 3

Grouping

Lead marking: Hertz: 60 Of 3 6

6 Turns/Coil: Lead length: 2 C Rise: Frame:

Wire Size Lead size: C AMB: 16 17 10 Duty:

Wire Mult. 4 2 Num.Leads: 3 Eff.: Ins.Cls.:

6 □ DP TEFC XPRF TENV Pitch 1 to: S.F.:

COIL

Connection: 1Y

Core length: 7.625

Core ID: 9.75

Back iron: 0.75

Slot depth: 1.0

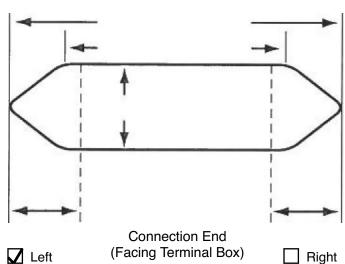
Slot/tooth w: 0.394

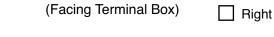
Wire weight: 40

Vents: Size

Rotor bars:

Jumper:







CENTRAL ARKANSAS



Single F	has	e e		-		Phas	_	□ □ sı	art	Г	□ Sta	art & R	un	П	Perm.	Split		
Hp/kw:	25			RPM:		70	•			facture		Meyer				•		
		Run		Start			Type:	:						٧	olts:	460		
No. Slots						1	Model:		2018 94	1902					mps:	44		
							Style:							Н	ertz:			
No. Poles	6						Form:							Fra	ame:			
Coils/pole)																	
Dwg No							C Ris	se:			Hrs.:			Ca	ap. Mf	d.:		
Wire Size	9					S	erial#:	: 6	93 108	34								
Wires in par							Du	ty:	_					E	ВВ		SB	
No. Circuits	6			Open: —														
Coil Ext				Sta.length:						Sta.b.i.:								
Stator Bore)																	
			ļ															
Running	9 🗆																	
Slot No	. 1	2	3	4	5	6	7	8	9	10	11	12	13	14	15	16	17	18
Starting	g 🔲																	
Customer	: <i>F</i>	\FT																

(Please return a copy to EASA Headquarters, 1331 Baur Blvd., St. Louis, MO 63132)



AC Stator Form Coil Data

- 1. Core bore diameter
- 2. Total core length
- 3. Back iron
- 4. No. of vents
- 5. Width of vents
- 6. Finger plate width
- 7. Overall coil length
- 8. Connnection end extension
- 9. Opposite Conn. End Ext.
- 10. Straight length bottom side
- 11. Straight length top side
- 12. Small knuckle drop. CE

OCE

13. Large knuckle drop. CE

OCE

- 14. Conn. Support Ring from core
- 15. Opp. Conn. Supp. Ring from core
- 16. Connection support ring ID
- 17. Opp. Conn. Supp. Ring ID
- 18. Total slot depth
- 19. Slot depth under wedge
- 20. Slot width











CENTRAL ARKANSAS



AC Stator Form Coil Data (Continued)

21. Lead location A B C D

23. Coil leads Long# LG

Short# LG

Out Down

24. Jumper —

25. Connection —

26. No. of circuits

27. No. of slots

28. Coil throw

29. Turns per coil

30. Total wires in parallel

31. Bare wire sizes () x

() x

32. Strand insulation

☐ Film ☐ Glass ☐ Mica ☐ Bare ☐ Other

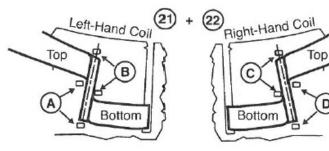
33. Coil weight Lbs.

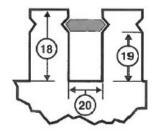
34. Groups of Coils

Groups of Coils

35. Iron skewed Right Left in











AC Stator Form Coil Data (Continued)

Special Features	Yes	No					
Data change							
Coil support ring steel							
Terrace wound							
Corona Protection							
RTDs							
Ohms Qty							
Hermetic							
Slot paper used							
Insulation class B B H							
☐ VPI ☐ Dip & Bake ☐ Sealed							
Leads taped Leads sleeved							
Comments							



