

#### **Job Information**

Job #: 94740 Date: October 18,

2018

Priority: — Authorized OT: No Authorized by:

**Customer Information** 

Name: Lexicon Motor#:

**Name Plate Information** 

Manufacturer: Kuenie Enclosure: Open Drop Proof Horsepower/kW: 2.2KW

(ODP)

Serial#: 301090 Model#: 0816-495439-21 Service Factor:

Frame: Rated RPM: 1745 Rated Voltage: 230/460

Phase: 3 Rated Amps: 9.9/5.7 Cycles: 60

Special design: No

**AC Electrical Inspection** 

Megs after rewind: Good Surge after rewind: Good Hi-pot after rewind: Good

Core loss: Good Thermistors: None Thermostat: None

RTD: None ohms at degrees C

Motor Heater(s) Present: Yes Qty: Voltage: Wattage:



## **AC Electrical Inspection (Continued)**

**Core Test Data** 

Flux

Watts

Watts loss per lb

Condition of iron

Before burnout

After burnout

#### Conclusion

Service Tech name:

**RHR** 

Service Tech signature:



Polyphase Date: October 18,

2018

Hp/kw: 2.2KW RPM: 1745 Poles: 4 Manufacturer: Kuenie

Slots: 36 Type: Volts: 230/460

Coils: 18 Model: 0816-495439-21 Amps: 9.9/5.7

6 Of **1** Serial#: 301090 Phase: 3

Grouping

Lead marking: Hertz: 60

Turns/Coil: 36 Lead length: 6 C Rise: Frame:

Wire Size 23 Lead size: 18 Duty: C AMB:

Wire Mult. 3 Num.Leads: 16 Eff.: Ins.Cls.:

Pitch 1 to: 8810 DP TEFC XPRF TENV S.F.:

Connection: 1Y1D

•

Core ID: 5.625

Back iron: 0.437

Slot depth: 0.437

Slot/tooth w: 0.187

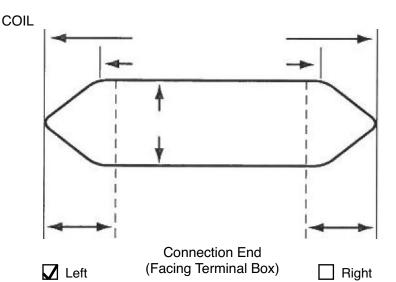
Wire weight: 3

Vents: Size

Rotor bars:

Jumper:

Core length:





CENTRAL ARKANSAS

3.25



Single Phase				{	·	Split Phase   Capacitor: Start Start Run Perm. Sp								Split				
Hp/kw:	2.2KW	I		RPM:	1	745			Manu	facture	er:	Kuenie	e					
	F	Run		Start			Type:							V	olts:	230/	460	
No Clote						ľ	Model:	0	816-49	95439-	21			An	nps:	9.9/	5.7	
No. Slots	5						Style:							He	ertz:			
No. Poles				Form:								Frame:						
Coils/pole	)																	
Dwg No.				C Rise: Hrs.:									Cap. Mfd.:					
Wire Size				Serial#: 301090														
Wires in par.				Duty: —											3В	□ s	В	
No. Circuits				Open: —														
Coil Ext.				Sta.length:							Sta.b.i.:							
Stator Bore	)																	
Running	; <u> </u>																	
Slot No.	. 1	2	3	4	5	6	7	8	9	10	11	12	13	14	15	16	17	18
Starting	;																	
Customer: Lexicon																		

(Please return a copy to EASA Headquarters, 1331 Baur Blvd., St. Louis, MO 63132)



### **AC Stator Form Coil Data**

- 1. Core bore diameter
- 2. Total core length
- 3. Back iron
- 4. No. of vents
- 5. Width of vents
- 6. Finger plate width
- 7. Overall coil length
- 8. Connnection end extension
- 9. Opposite Conn. End Ext.
- 10. Straight length bottom side
- 11. Straight length top side
- 12. Small knuckle drop. CE

OCE

13. Large knuckle drop. CE

OCE

- 14. Conn. Support Ring from core
- 15. Opp. Conn. Supp. Ring from core
- 16. Connection support ring ID
- 17. Opp. Conn. Supp. Ring ID
- 18. Total slot depth
- 19. Slot depth under wedge
- 20. Slot width











CENTRAL ARKANSAS



# **AC Stator Form Coil Data (Continued)**

21. Lead location A B C D

23. Coil leads Long# LG

Short# LG

Out Down

24. Jumper —

25. Connection —

26. No. of circuits

27. No. of slots

28. Coil throw

29. Turns per coil

30. Total wires in parallel

31. Bare wire sizes ( ) x

( ) x

32. Strand insulation

☐ Film ☐ Glass ☐ Mica ☐ Bare ☐ Other

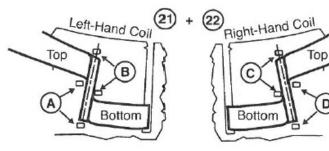
33. Coil weight Lbs.

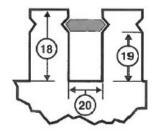
34. Groups of Coils

Groups of Coils

35. Iron skewed Right Left in











## **AC Stator Form Coil Data (Continued)**

Special Features	Yes	No					
Data change							
Coil support ring steel							
Terrace wound							
Corona Protection							
RTDs							
Ohms Qty							
Hermetic							
Slot paper used							
Insulation class B F H							
☐ VPI ☐ Dip & Bake ☐ Sealed							
Leads taped	Leads s	leeved					
Comments							



