

Job Information

Job #: 94690 Date: September 5,

2018

Priority: — Authorized OT: No Authorized by:

Customer Information

Name: Ark Dust Control Motor#:

Name Plate Information

Manufacturer: Elmo Enclosure: Open Drop Proof Horsepower/kW: .45KW

(ODP)

Serial#: Service Factor:

Frame: Rated RPM: 3600/400 Rated Voltage: 208/240

Phase: 3 Rated Amps: 3/6 Cycles: 60

Special design: No

AC Electrical Inspection

Megs after rewind: Good Surge after rewind: Good Hi-pot after rewind: Good

Core loss: Good Thermistors: None Thermostat: None

RTD: None ohms at degrees C

Motor Heater(s) Present: Yes Qty: Voltage: Wattage:



AC Electrical Inspection (Continued)

Core Test Data

Flux

Watts

Watts loss per lb

Condition of iron

Before burnout

After burnout

Conclusion

Service Tech name:

RHR

Service Tech signature:

1 / M



Polyphase .	AC Winding
-------------	------------

Polyphase Date: September 5,

2018

60

Hp/kw: .45KW RPM: 3600/400 Poles: 218 Manufacturer: Elmo

Slots: 54 Type: Volts: 208/240

Coils: 27 Model: Amps: 3/6

27 Of 1 Serial#: Phase: 3

Grouping Lead marking: 1-2-3-11-12-13 Hertz:

Turns/Coil: 34 Lead length: 2 C Rise: Frame:

Wire Size 18 Lead size: 16 Duty: C AMB:

Wire Mult. 3 Num.Leads: Eff.: Ins.Cls.:

Pitch 1 to: 4 DP TEFC XPRF TENV S.F.:

COIL

1Y

Of

Jumper:

Core length: 6.125

Core ID: 5.125

Back iron: 0.625

Slot depth: 0.875

Slot/tooth w: 0.187

Wire weight: 1210

Vents: Size

Connection End

[Facing Terminal Box) Right

Rotor bars:

Connection:

CENTRAL ARKANSAS



Single P	hase		{		t Phas		□ □ Sta	art] Sta	art & R	un		Perm.	Split		
Hp/kw:	.45KW		RPM:	3	600/40	00		Manu	ıfacture	er:	Elmo						
	Run		Star	t		Type:							V	olts:	208	/240	
•					1	Model:							Ar	nps:	3/6		
No. Slots						Style:	:						Н	ertz:			
No. Poles			Form:							Frame:							
Coils/pole							•										
Dwg No.			C Rise:							Hrs.: Cap. Mfd.:							
Wire Size					S	erial#:											
Wires in par.			Duty: —										☐ E	3B		BB	
No. Circuits			Open: —														
Coil Ext.			Sta.length:						Sta.b.i.:								
Stator Bore																	
		l															
Running																	
Slot No.	1 2	2 3	4	5	6	7	8	9	10	11	12	13	14	15	16	17	18
Starting																	
Customer:	Ark D	ust Cor	ntrol														

(Please return a copy to EASA Headquarters, 1331 Baur Blvd., St. Louis, MO 63132)



AC Stator Form Coil Data

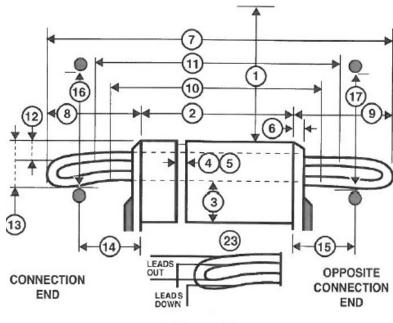
- 1. Core bore diameter
- 2. Total core length
- 3. Back iron
- 4. No. of vents
- 5. Width of vents
- 6. Finger plate width
- 7. Overall coil length
- 8. Connnection end extension
- 9. Opposite Conn. End Ext.
- 10. Straight length bottom side
- 11. Straight length top side
- 12. Small knuckle drop. CE

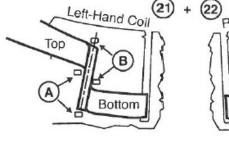
OCE

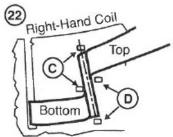
13. Large knuckle drop. CE

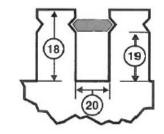
OCE

- 14. Conn. Support Ring from core
- 15. Opp. Conn. Supp. Ring from core
- 16. Connection support ring ID
- 17. Opp. Conn. Supp. Ring ID
- 18. Total slot depth
- 19. Slot depth under wedge
- 20. Slot width











CENTRAL ARKANSAS



AC Stator Form Coil Data (Continued)

21. Lead location A B C D

23. Coil leads Long# LG

Short# LG

Out Down

24. Jumper —

25. Connection —

26. No. of circuits

27. No. of slots

28. Coil throw

29. Turns per coil

30. Total wires in parallel

31. Bare wire sizes () x

() x

32. Strand insulation

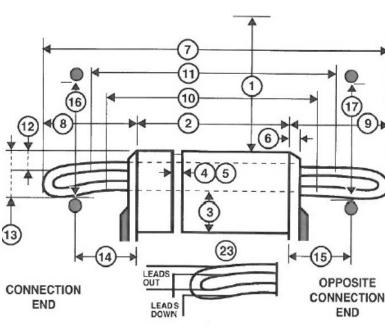
☐ Film ☐ Glass ☐ Mica ☐ Bare ☐ Other

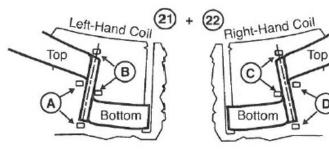
33. Coil weight Lbs.

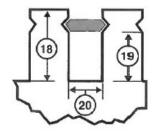
34. Groups of Coils

Groups of Coils

35. Iron skewed Right Left in











AC Stator Form Coil Data (Continued)

Special Features	Yes	No					
Data change							
Coil support ring steel							
Terrace wound							
Corona Protection							
RTDs							
Ohms Qty							
Hermetic							
Slot paper used							
Insulation class B B H							
☐ VPI ☐ Dip & Bake ☐ Sealed							
Leads taped Leads sleeved							
Comments							

