

Job Information

Job #: 141113 Date: January 10,

2020

Priority: — Authorized OT: No Authorized by:

Customer Information

Name: USG Motor#:

Name Plate Information

Manufacturer: Siemens Enclosure: Totally Enclosed Horsepower/kW: 100

Fan Cooled

Serial#: Service Factor:

Frame: 405T Rated RPM: 1780 Rated Voltage: 460

Phase: 3 Rated Amps: 118 Cycles: 60

Special design: No

AC Electrical Inspection

Megs after rewind: Good Surge after rewind: Good Hi-pot after rewind: Good

Core loss: Good Thermistors: None Thermostat: None

RTD: None ohms at degrees C

Motor Heater(s) Present: No Qty: Voltage: Wattage:



AC Electrical Inspection (Continued)

Core Test Data

	Flux	Watts	Watts loss per lb	Condition of iron
Before burnout				
After burnout	84.87	370	1.82	9

Conclusion

Service Tech name: Shawn

Service Tech signature:



Polyphase AC Winding

Polyphase Date:

Hp/kw: 100 RPM: 1780 Poles: Manufacturer: Siemens

Slots: 48 Type: Volts: 460

Coils: 48 Model: Amps: 118

12 Of 4 Serial#: Phase: 3

Grouping

Lead marking: 123 Hertz: 60

Turns/Coil: 9 Lead length: 12 C Rise: Frame: 405T

Wire Size 17 18 Lead size: 2 Duty: C AMB:

Wire Mult. 5 5 Num.Leads: 3 Eff.: Ins.Cls.:

Pitch 1 to: 11 DP 🗾 TEFC 🗌 XPRF 🔲 TENV S.F.:

(

2D

12.250

Connection:

Core length:

Jumper:

Core ID: 10.500

Back iron: 1.125

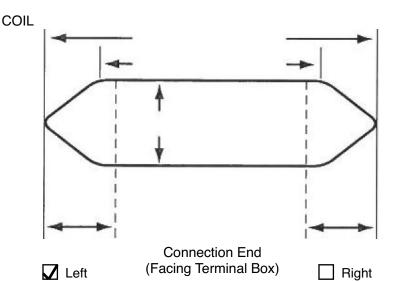
Slot depth: 1.250

Slot/tooth w: 0.250

Wire weight: 125

Vents: Size

Rotor bars:





CENTRAL ARKANSAS



Single F	Phas	e		{		t Phas acitor:		□ □ St	art] Sta	art & R	un	☐ F	Perm.	Split		
Hp/kw:	100			RPM:	1	780			Manu	facture	er:	Sieme	ens					
		Run		Start			Type:							V	olts:	46	0	
						1	Model:							Ar	nps:	118	3	
No. Slots	5						Style:							Н	ertz:			
No. Poles	3						Form:							Fra	ame:			
Coils/pole	Э																	
Dwg No							C Ris	se:			Hrs.:			Ca	ap. Mi	fd.:		
Wire Size	€					S	erial#:											
Wires in par							Du	ty: -	_						3B		SB	
No. Circuits	6						Оре	n: -	_									
Coil Ext	-					Sta.l	ength:						Sta	.b.i.:				
Stator Bore	e																	
			l															
Running		Ш	Ш	Ш	Ш	Ш	Ш	Ш	Ш	Ш	Ш	Ш	Ш	Ш	Ш	Ш	Ш	Ш
Slot No	. 1	2	3	4	5	6	7	8	9	10	11	12	13	14	15	16	17	18
Starting	9 🗆																	
Customer	: U	ISG																

(Please return a copy to EASA Headquarters, 1331 Baur Blvd., St. Louis, MO 63132)



AC Stator Form Coil Data

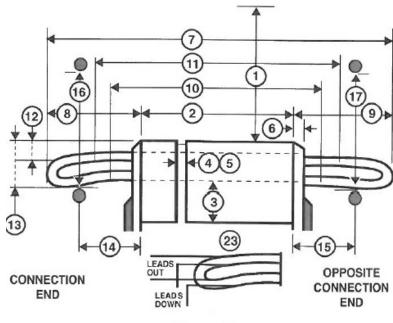
- 1. Core bore diameter
- 2. Total core length
- 3. Back iron
- 4. No. of vents
- 5. Width of vents
- 6. Finger plate width
- 7. Overall coil length
- 8. Connnection end extension
- 9. Opposite Conn. End Ext.
- 10. Straight length bottom side
- 11. Straight length top side
- 12. Small knuckle drop. CE

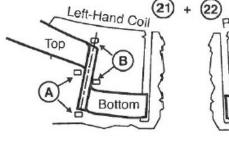
OCE

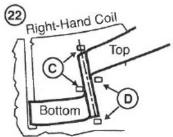
13. Large knuckle drop. CE

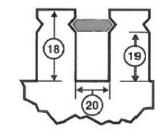
OCE

- 14. Conn. Support Ring from core
- 15. Opp. Conn. Supp. Ring from core
- 16. Connection support ring ID
- 17. Opp. Conn. Supp. Ring ID
- 18. Total slot depth
- 19. Slot depth under wedge
- 20. Slot width











CENTRAL ARKANSAS



AC Stator Form Coil Data (Continued)

21. Lead location A B C D

23. Coil leads Long# LG

Short# LG

Out Down

24. Jumper —

25. Connection —

26. No. of circuits

27. No. of slots

28. Coil throw

29. Turns per coil

30. Total wires in parallel

31. Bare wire sizes () x

() x

32. Strand insulation

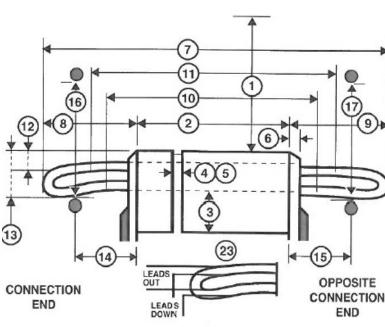
☐ Film ☐ Glass ☐ Mica ☐ Bare ☐ Other

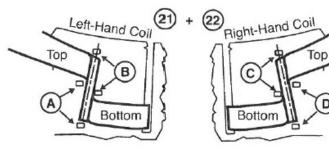
33. Coil weight Lbs.

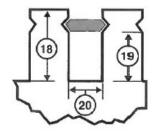
34. Groups of Coils

Groups of Coils

35. Iron skewed Right Left in











AC Stator Form Coil Data (Continued)

Special Features	Yes	No					
Data change							
Coil support ring steel							
Terrace wound							
Corona Protection							
RTDs							
Ohms Qty							
Hermetic							
Slot paper used							
Insulation class B F H							
☐ VPI ☐ Dip & Bake ☐ Sealed							
Leads taped Leads sleeved							
Comments							

