

#### **Job Information**

Job #: 140862 Date: October 14,

2019

Priority: — Authorized OT: No Authorized by:

**Customer Information** 

Name: Sonco Motor#: 140862

**Name Plate Information** 

Manufacturer: US Enclosure: Open Drop Proof Horsepower/kW: 75

(ODP)

Serial#: RD-968-00-271 Model#: RD-968-00-271 Service Factor:

Frame: 365TS Rated RPM: 1800 Rated Voltage: 208

Phase: 3 Rated Amps: 201 Cycles: 60

Special design: No

**AC Electrical Inspection** 

Megs after rewind: Good Surge after rewind: Good Hi-pot after rewind: Good

Core loss: Good Thermistors: None Thermostat: None

RTD: None ohms at degrees C

Motor Heater(s) Present: No Qty: Voltage: Wattage:



# **AC Electrical Inspection (Continued)**

#### **Core Test Data**

Flux Watts Watts loss per lb Condition of iron

Before burnout

After burnout 84.63 610 3.99 7

### Conclusion

Service Tech name: Shawn

Service Tech signature:

60



Of

4D pws

## **Polyphase AC Winding**

Hp/kw: 75 RPM: 1800 Poles: 4 Manufacturer: US

Polyphase Date:

Slots: 48 Volts: 208 Type:

Coils: 48 Model: RD-968-00-271 Amps: 201

Of 12 4 Serial#: RD-968-00-271 Phase: 3

Grouping Lead marking: 123789 Hertz:

Turns/Coil: 11 Lead length: 12 C Rise: Frame: 365TS

Wire Size Lead size: C AMB: 16 17 Duty:

Wire Mult. 2 2 Num.Leads: 6 Eff.: Ins.Cls.:

**☑** DP ☐ TEFC XPRF TENV Pitch 1 to: 11 S.F.:

Connection:

Core length: 10.0

7.0 Core ID:

Back iron: 1.312

Slot depth: 1.125

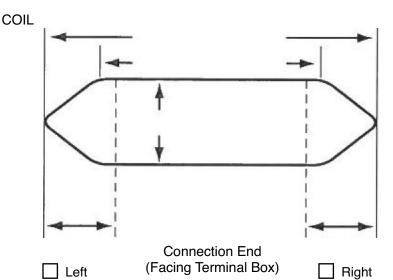
Slot/tooth w: 0.312

Wire weight: 58

Vents: Size

Rotor bars:

Jumper:





Fax 901-873-5301



Single Phase				Split Phase   Capacitor: Start Start Run Perm. Split														
Hp/kw:	75			RPM:	1	800			Manu	facture	r:	US						
		Run		Start	t		Type:							٧	olts:	208		
No. Slots	 S					ľ	Model:		RD-968	-00-27	1				nps:	201		
							Style:							H	ertz:			
No. Poles	5						Form:							Fra	ame:			
Coils/pole	Э																	
Dwg No							C Ris	se:			Hrs.:			Ca	ap. Mf	d.:		
Wire Size	e					S	erial#:	: F	RD-968	-00-27	1							
Wires in par							Du	ty: -	_						3B		SB	
No. Circuits				Open: —														
Coil Ext.				Sta.length:							Sta.b.i.:							
Stator Bore	e																	
			ļ															
Running																		
Slot No	. 1	2	3	4	5	6	7	8	9	10	11	12	13	14	15	16	17	18
Starting	g 🔲																	
Customer	: 5	Sonco																

(Please return a copy to EASA Headquarters, 1331 Baur Blvd., St. Louis, MO 63132)



## **AC Stator Form Coil Data**

- 1. Core bore diameter
- 2. Total core length
- 3. Back iron
- 4. No. of vents
- 5. Width of vents
- 6. Finger plate width
- 7. Overall coil length
- 8. Connnection end extension
- 9. Opposite Conn. End Ext.
- 10. Straight length bottom side
- 11. Straight length top side
- 12. Small knuckle drop. CE

OCE

13. Large knuckle drop. CE

OCE

- 14. Conn. Support Ring from core
- 15. Opp. Conn. Supp. Ring from core
- 16. Connection support ring ID
- 17. Opp. Conn. Supp. Ring ID
- 18. Total slot depth
- 19. Slot depth under wedge
- 20. Slot width











CENTRAL ARKANSAS



# **AC Stator Form Coil Data (Continued)**

21. Lead location A B C D

23. Coil leads Long# LG

Short# LG

Out Down

24. Jumper —

25. Connection —

26. No. of circuits

27. No. of slots

28. Coil throw

29. Turns per coil

30. Total wires in parallel

31. Bare wire sizes ( ) x

( ) x

32. Strand insulation

☐ Film ☐ Glass ☐ Mica ☐ Bare ☐ Other

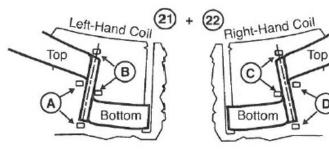
33. Coil weight Lbs.

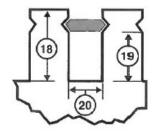
34. Groups of Coils

Groups of Coils

35. Iron skewed Right Left in





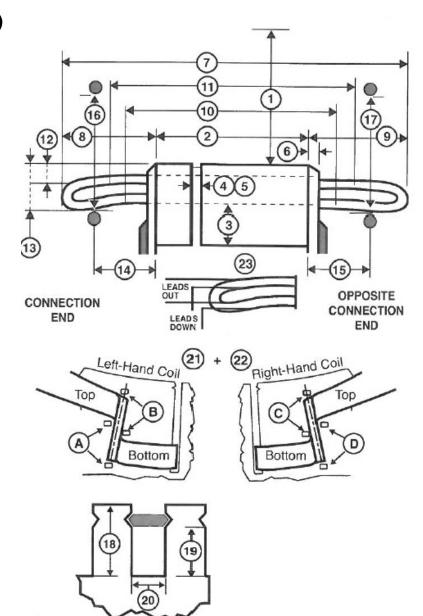






## **AC Stator Form Coil Data (Continued)**

Special Features	Yes	No						
Data change								
Coil support ring steel								
Terrace wound								
Corona Protection								
RTDs								
Ohms Qty								
Hermetic								
Slot paper used								
Insulation class B F H								
☐ VPI ☐ Dip & Bake ☐ Sealed								
Leads taped	Leads s	sleeved						
Comments								
Slot 9.0 Span 7.6								





ER 2.2